





Project R-119 Q2

Electro-codeposition of MCrAIY Coatings for Advanced Gas Turbine Applications

2nd Quarterly Report April-June 2018 AESF Research Project #R-119

by Prof. Ying Zhang^{*} & J.C. Witman Department of Mechanical Engineering Tennessee Technological University Cookeville, Tennessee, USA

Summary

In this quarter, we focused on the proposed research activities in Task 1, *i.e.*, the effect of current density and powder density on CrAIY(Ta) particle incorporation in electro-codeposited Ni-CrAIY(Ta) composite coatings. Ni-based alloy specimens were plated at current densities ranging from 5 to 20 mA/cm² in a rotating barrel containing ball-milled CrAIY and CrAIYTa powders. The particle incorporation increased from 30-33 vol% to ~40 vol% when the current density was decreased from 20 to 5 mA/cm². The particle density also slightly affected the particle incorporation. The heavier CrAIYTa powder (5.5 g/cm³) exhibited higher particle incorporation than the CrAIY powder without Ta (4.5 g/cm³).

Technical report

I. Introduction

To improve high-temperature oxidation and corrosion resistance of critical superalloy components in gas turbine engines, metallic coatings such as diffusion aluminides or MCrAlY overlays (where M = Ni, Co or Ni+Co) have been employed, which form a protective oxide scale during service.¹ The state-of-the-art techniques for depositing MCrAlY coatings include electron beamphysical vapor deposition (EB-PVD) and thermal spray processes.¹ Despite the flexibility they permit, these techniques remain line-of-sight which can be a real drawback for depositing coatings on complex-shaped components. Further, high costs are involved with the EB-PVD process.² Several alternative methods of making MCrAlY coatings have been reported in the literature, among which electro-codeposition appears to be a more promising coating process.

Electrolytic codeposition (also called "composite electroplating") is a process in which fine powders dispersed in an electroplating solution are codeposited with the metal onto the cathode (specimen) to form a multiphase composite coating.^{3,4} The process for fabrication of MCrAIY coatings involves two steps. In the first step, pre-alloyed particles containing elements such as chromium, aluminum and yttrium are codeposited with the metal matrix of nickel, cobalt or (Ni,Co) to form a (Ni,Co)-CrAIY composite coating. In the second step, a diffusion heat treatment is applied to convert the composite coating to the desired MCrAIY coating microstructure with multiple phases of β -NiAl, γ -Ni, etc.⁵

Compared to conventional electroplating, electro-codeposition is a more complicated process because of the particle involvement in metal deposition. It is generally believed that five consecutive steps are engaged:^{3,4} (i) formation of charged particles due to ions and surfactants adsorbed on particle surface, (ii) physical transport of particles through a convection layer,

*Corresponding author:

Dr. Ying Zhang, Professor Department of Mechanical Engineering Tennessee Technological University Cookeville, TN 38505-0001 Tel: (931) 372-3265 Fax: (931) 372-6340 Email: <u>yzhang@tntech.edu</u>





Project R-119 Q2

(iii) diffusion through a hydrodynamic boundary layer, (iv) migration through an electrical double layer and finally, (v) adsorption at the cathode where the particles are entrapped within the metal deposit. The quality of the electro-codeposited coatings depends upon many interrelated parameters, including the type of electrolyte, current density, pH, concentration of particles in the plating solution (particle loading), particle characteristics (composition, surface charge, shape, size), hydrodynamics inside the electroplating cell, cathode (specimen) position, and post-deposition heat treatment if necessary.³⁻⁶

There are several factors that can significantly affect the oxidation and corrosion performance of the electrodeposited MCrAIY coatings, including: (i) the volume percentage of the CrAIY powder in the as-deposited composite coating, (ii) the CrAIY particle size/distribution, and (iii) the sulfur level introduced into the coating from the electroplating solution. This three-year project aims to optimize the electro-codeposition process for improved oxidation/corrosion performance of the MCrAIY coatings. The three main tasks are as follows:

- Task 1 (Year 1): Effects of current density and particle loading on CrAIY particle incorporation.
- Task 2 (Year 2): Effect of CrAIY particle size on CrAIY particle incorporation.
- Task 3 (Year 3): Effect of electroplating solution on the coating sulfur level

In this reporting period, we focused on the proposed research activities in Task 1, particularly the study of the effect of current density on CrAIY particle incorporation in the electro-codeposited coatings.

II. Experimental procedure

2.1. Substrate alloys and powders

Substrates were made from available nickel-based alloys including Ni 200 (>99.0 Ni, with 0.25 Cu-0.40 Fe-0.35 Mn-0.15 C-0.35 Si-0.01 S max., in wt%) and René 80 (Ni-3.0 Al-14.1 Cr-9.7 Co-4.3 W-4.0 Mo-5.0 Ti-0.18 C in wt%, 130B-200 Zr-7 S in ppmw). Disc specimens (1.6 mm thick, ~17 mm in diameter) were cut with an abrasive cutting saw. The specimens were ground to #600 grit using SiC grinding papers, followed by grit blasting with #220 Al₂O₃ grit, and were then ultrasonically cleaned in hot water and acetone. Pre-alloyed CrAIY and CrAIYTa powders (Table 1) were utilized in the electro-codeposition experiments. The powders were fabricated at TTU and the detailed powder making process was described in the 2018-Q1 Report.

	Cr	Al	Y	Та	D50	Shape	Density (g/cm ³)
Ball-milled CrAlY (TTU)	61.3	37	1.7	-	5.6	Irregular	4.5
Ball-milled CrAlYTa (TTU)	60.6	25.3	1.5	12.6		Irregular	5.5

Table 1 - Compositions (wt%) and properties of the powders used in electro-codeposition.

2.2. Electro-codeposition experiments

A rotating barrel system shown in Fig. 1 was employed in the electro-codeposition experiments; details can be found in the 2018-Q1 Report. Watts nickel plating solution was used and the nickel anode was placed outside of the barrel along with a mechanical stirrer and heating coil. The specimens were plated at 50°C with a pH level of 3.7-3.9. The CrAIY(Ta) particle concentration in the plating bath was kept at 20 g/L and the barrel rotation speed at 7 RPM. To understand the effect of current density on particle incorporation, specimens were plated at different current densities, ranging from 5 to 20 mA/cm².

2.3. Coating Characterization

The Ni-CrAlY(Ta) composite coatings were characterized using scanning electron microscopy (SEM) equipped with energy dispersive spectroscopy. Prior to metallographic sample preparation, the specimens were copper-plated to improve the edge retention. To determine the volume fraction of the incorporated CrAlY particles, multiple backscattered electron images were taken from different locations along the coating cross-section, which were then processed using the ImageJ software. The





Project R-119 Q2

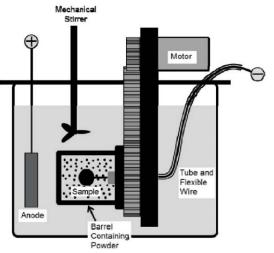


Figure 1 - Schematic of the barrel system.

brightness and contrast of the image were adjusted by setting a proper threshold such that the particles were separated from the background. The area fraction of the CrAIY particles was determined, which was assumed equivalent to its volume fraction.

III. Results and Discussion

Figure 2 shows the SEM backscattered-electron cross-sectional images of the as-deposited coatings plated at different current densities using the ball-milled powders CrAIY and CrAIYTa. Tantalum is added in MCrAIY coatings to counteract the detrimental effect of titanium from the superalloy substrate on coating oxidation resistance.⁷ The irregular shape of the ball-milled particles can be clearly seen in Fig. 2. It is worth noting that the coatings were plated for different time durations to obtain a similar coating thickness. It should also be pointed out that in metallographic sample preparation, if the cutting speed

was too fast, separation between the coating and the substrate could occur, as what is observed in Figs. 2(c and d).




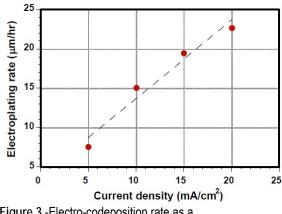
Figure 2 - SEM cross-sectional images of the coatings fabricated with two ball-milled powders at different current densities: (a)-(d) CrAIY powder; (e)-(g) CrAIYTa powder.

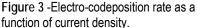
Current density is a critical process parameter in conventional electroplating that governs the coating deposition rate. Figure 3 is a plot showing the plating rate as a function of current density for the electro-codeposited Ni-CrAIY coatings. A nearly linear relationship was observed, which was similar to that for traditional electroplating without the powders.





Project R-119 Q2





The effect of current density on particle incorporation depends strongly on the nature of particles and the metal deposit. Different types of relationships have been reported. The particle content in the composite coatings either increases or decreases continuously with the current density, or exhibits one or multiple peaks as a function of current density.⁸ Figure 4 shows the incorporation of CrAIY and CrAIYTa particles in the as-deposited Ni-CrAIY(Ta) coatings as a function of the current density. The particle incorporation increased from 30-33 vol% to ~40 vol% when the current density was decreased from 20 to 5 mA/cm². A similar trend was reported by Bazzard and Boden for codeposition of chromium particles in a nickel matrix in the current density range of 10-40 mA/cm^{2.9} The particle density seemed to affect the particle incorporation slightly; the heavier CrAIYTa powder (5.5 g/cm³) led to higher particle incorporation than the CrAIY powder without Ta (4.5 g/cm³).

Typical MCrAIY coatings contain 8–12% AI, 18–22% Cr and up to 0.5% Y (in wt%). To form a NiCrAIY coating with 10 wt% AI, based on the chemical composition and the density of the CrAIY powder used in this study, approximately 40 vol% of CrAIY particles are needed in the as-deposited composite coatings. According to the data presented in Fig. 4, current densities in the range of 5-10 mA/cm² are needed in order to reach the 40 vol% particle incorporation, particularly for the CrAIY powder without

tantalum. For the same coating thickness, a longer plating time is needed for lower current densities. For example, to form an MCrAIY coating of ~100 µm thick, a plating time of 6.6-13.2 hr is required for such low current density levels. A realistic current density level needs to be identified for a balance of coating deposition rate and particle incorporation. An understanding of the codeposition behavior of the gas-atomized CrAIY powder with spherical shape is also needed.

IV. Future work

In the next quarter, higher current densities in the range of 40-60 mA/cm² will be employed in the electro-codeposition process to complete the study of the effect of current density on coating particle incorporation. In addition, the influence of CrAIY particle shape on particle incorporation will be investigated.

References

- 1. G.W. Goward, Surf. Coat. Technol., 108-109, 73-79 (1998).
- 2. A. Feuerstein, et al., J. Therm. Spray Technol., 17 (2), 199-213 (2008).
- 3. C.T.J. Low, R.G.A. Wills and F.C. Walsh, Surf. Coat. Technol., 201 (1-2), 371-383 (2006).
- 4. F.C. Walsh and C. Ponce de Leon, *Trans. Inst. Metal Fin.*, 92 (2), 83-98 (2014).
- 5. Y. Zhang, JOM, 67 (11), 2599-2607 (2015).
- 6. B.L. Bates, J.C. Witman and Y. Zhang, Mater. Manuf. Process, 31 (9), 1232-1237 (2016).
- 7. A.V. Put, et al., Surf. Coat. Technol., 205 (3), 717-727 (2010).
- 8. A. Hovestad, R.J.C.H.L. Heesen and L.J.J. Janssen, J. Appl. Electrochem., 29 (3), 331-338 (1999).
- 9. R. Bazzard and P.J. Boden, Trans. Inst. Met. Finish., 50 (1), 63-69 (1972).

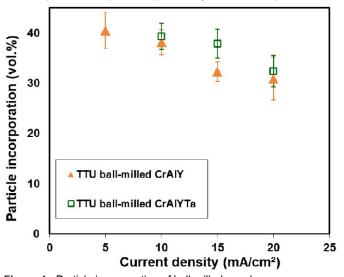


Figure 4 - Particle incorporation of ball-milled powders as a function of plating current density.





Project R-119 Q2

About the authors



Dr. Ying Zhang is Professor of Mechanical Engineering at Tennessee Technological University, in Cookeville, Tennessee. She holds a B.S. in Physical Metallurgy from Yanshan University (China)(1990), an M.S. in Materials Science and Engineering from Shanghai University (China)(1993) and a Ph.D. in Materials Science and Engineering from the University of Tennessee (Knoxville)(1998). Her research interests are related to high-temperature protective coatings for gas turbine engine applications; materials synthesis via chemical vapor deposition, pack cementation and electrodeposition, and high-temperature oxidation and corrosion. She is the author of numerous papers in materials science and has mentored several Graduate and Post-Graduate scholars.



Dr. Jason C. Whitman is a Materials Lab Engineer at National Aerospace Solutions, LLC at Arnold AFB, Tennessee. His primary work with AESF Foundation Research Project R-119, was as a Graduate Research Assistant at Tennessee Technological University in Cookeville, Tennessee, from which he earned a B.S. degree in Mechanical Engineering (2012), and a Ph.D. in Mechanical Engineering in (2018).